



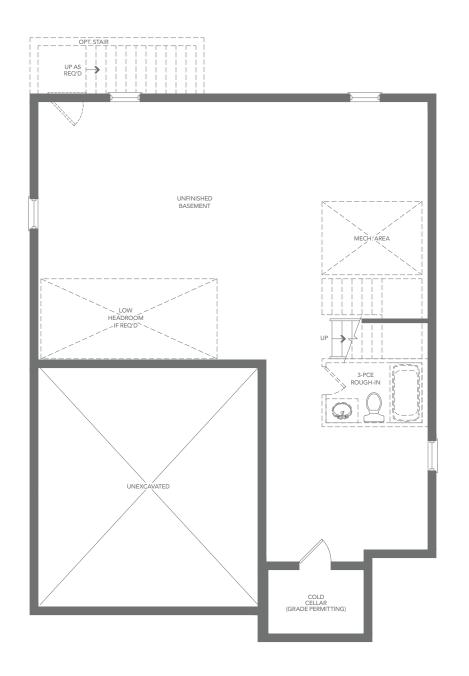
The Eaton Collection

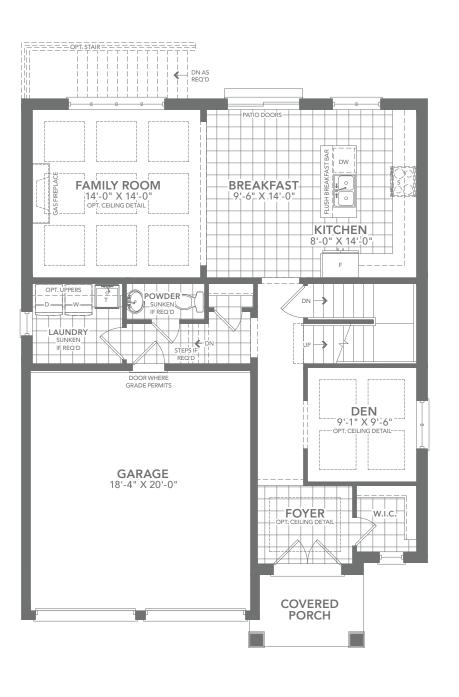
Eaton 1

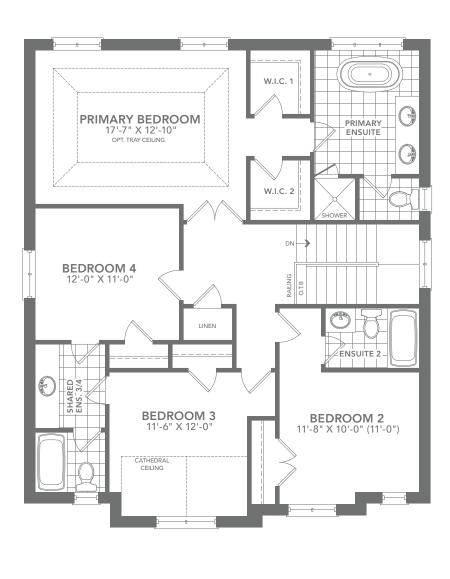
A 2,354 SQ.FT. B 2,355 SQ.FT. C 2,351 SQ.FT.
Includes 2 SQ.FT. Open Area
4 Bedroom

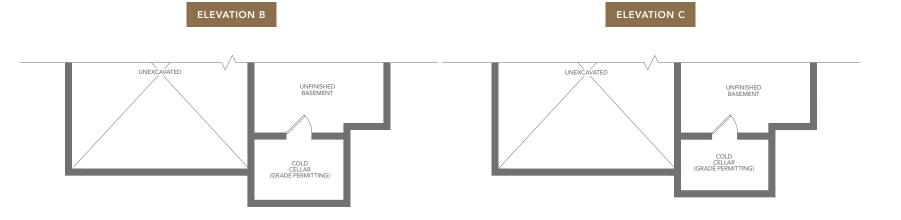


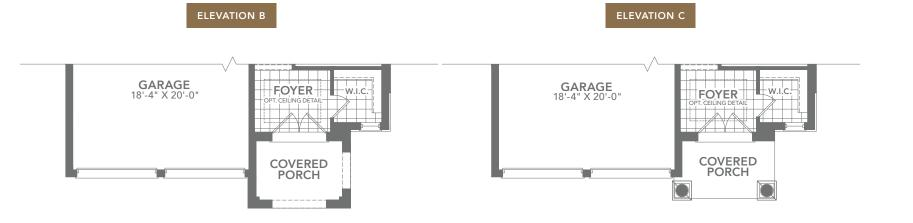
A 2,354 SQ.FT. **B** 2,355 SQ.FT. **C** 2,351 SQ.FT. Includes 2 SQ.FT. Open Area

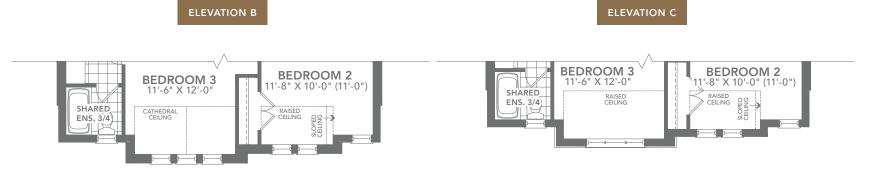
















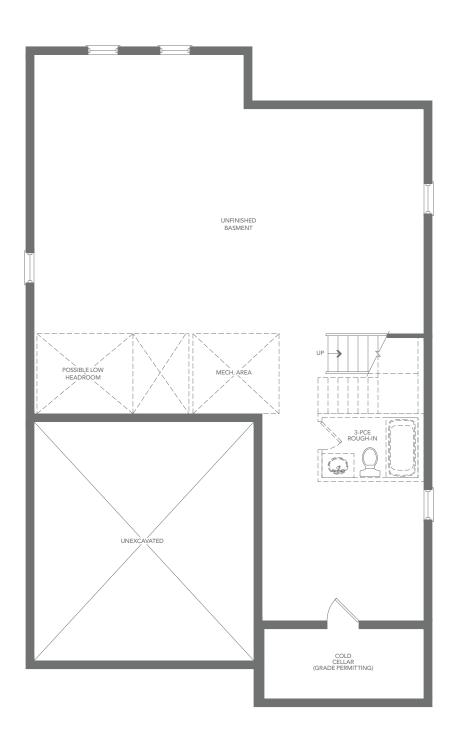
The Eaton Collection

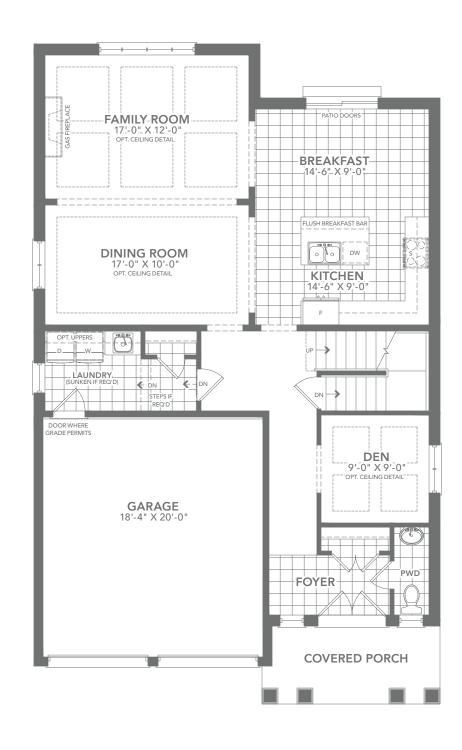
Eaton 2

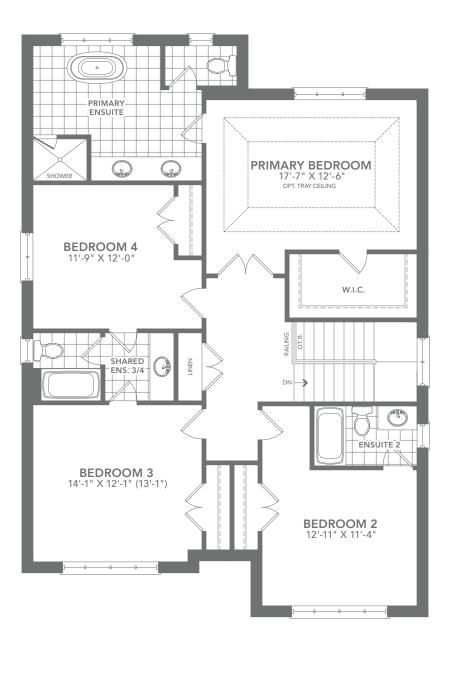
A 2,739 SQ.FT. B 2,743 SQ.FT. C 2,747 SQ.FT.
Includes 2 SQ.FT. Open Area
4 Bedroom

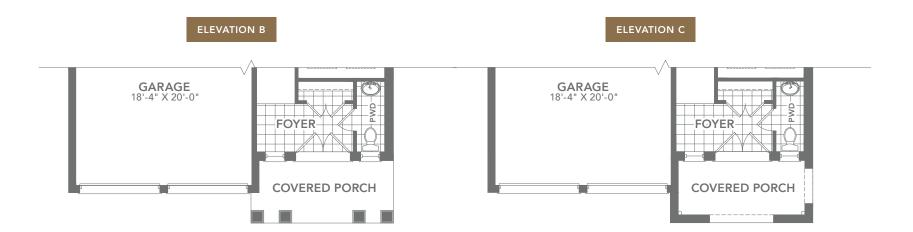


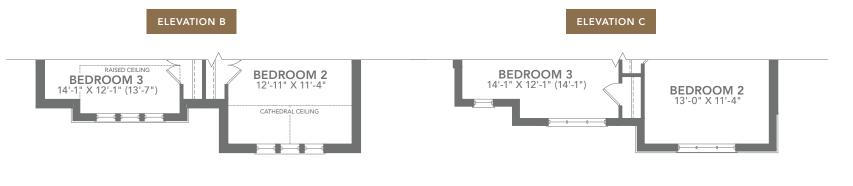
A 2,739 SQ.FT. **B** 2,743 SQ.FT. **C** 2,747 SQ.FT. Includes 2 SQ.FT. Open Area















The Eaton Collection

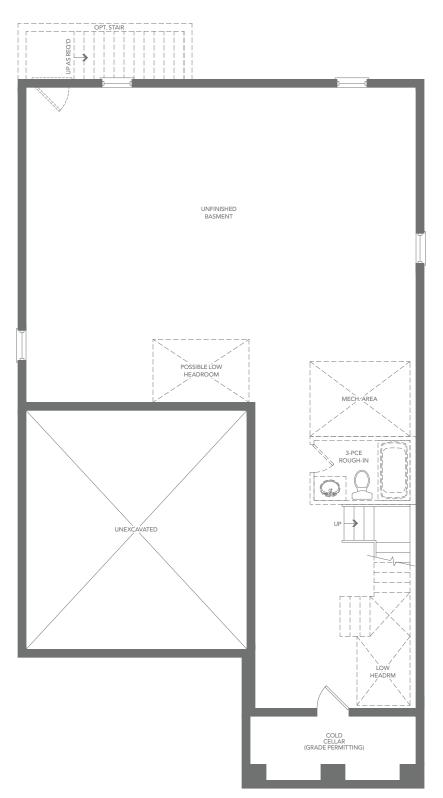
Eaton 3

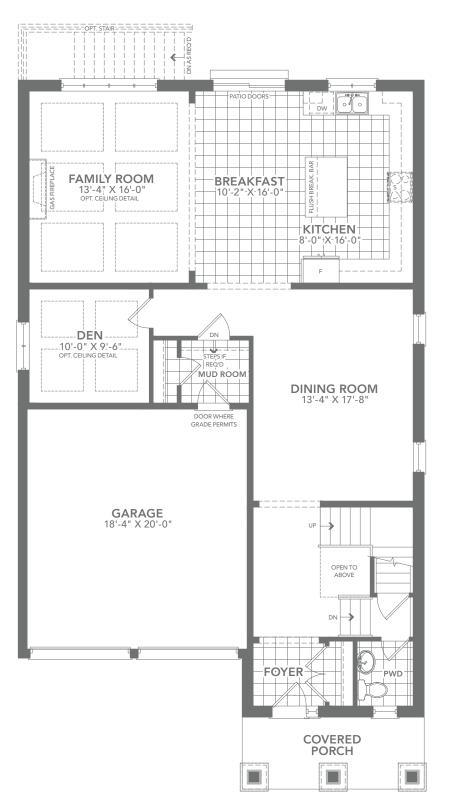
A 2,953 SQ.FT. B 2,978 SQ.FT. C 2,959 SQ.FT.
Includes 17 SQ.FT. Open Area
4 Bedroom



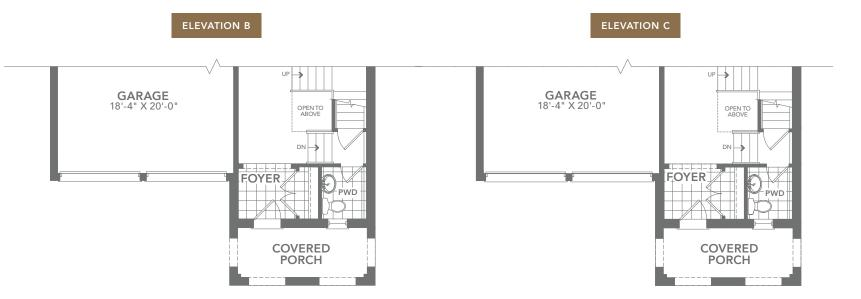
ELEVATION A | MAIN FLOOR

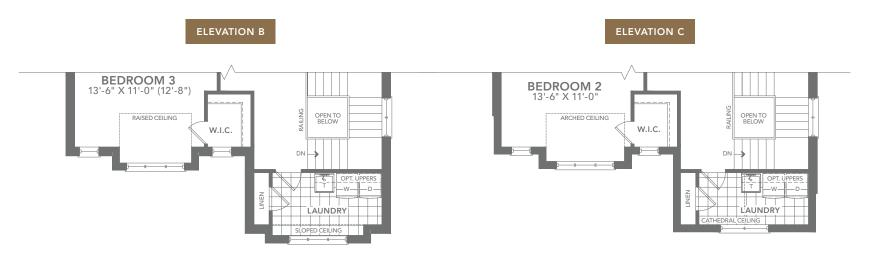
A 2,953 SQ.FT. **B** 2,978 SQ.FT. **C** 2,959 SQ.FT. Includes 17 SQ.FT. Open Area















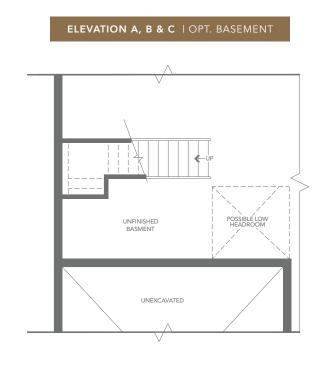
The Eaton Collection

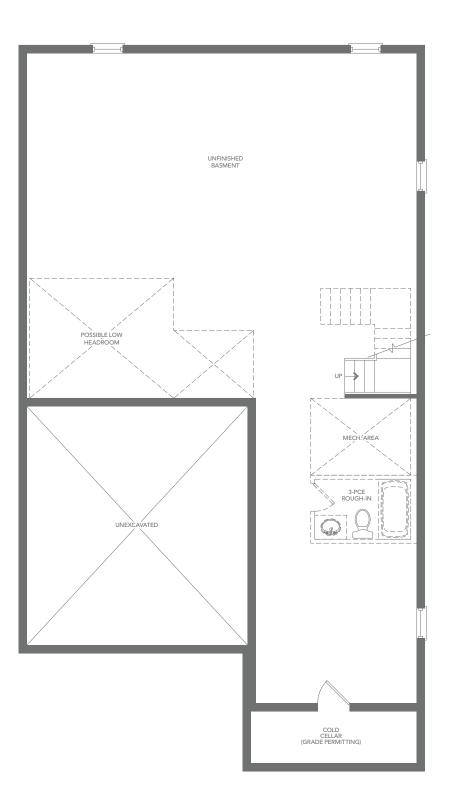
Eaton 4

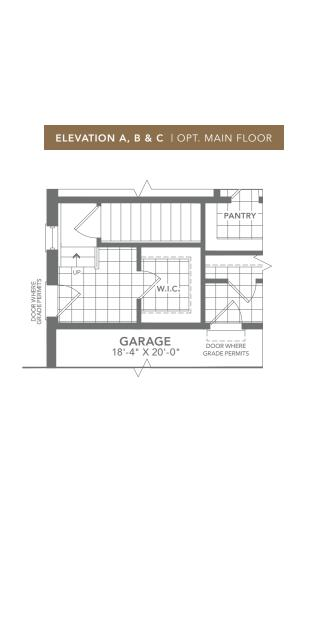
A 3,147 SQ.FT. B 3,152 SQ.FT. C 3,128 SQ.FT.
Includes 20 SQ.FT. Open Area
4 Bedroom

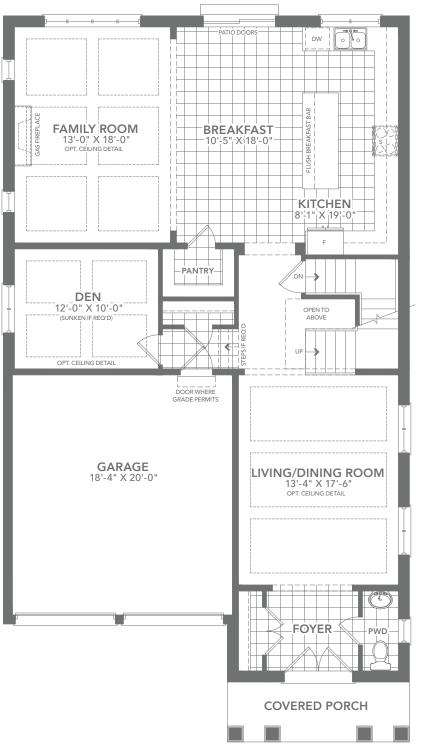


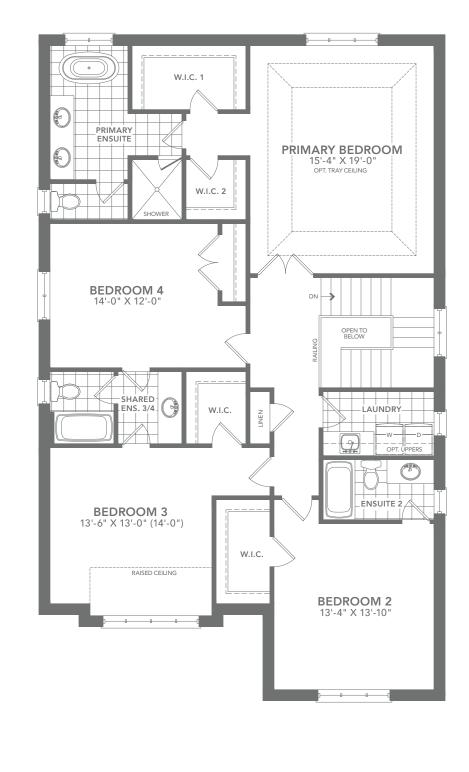
A 3,147 SQ.FT. **B** 3,152 SQ.FT. **C** 3,128 SQ.FT. Includes 20 SQ.FT. Open Area

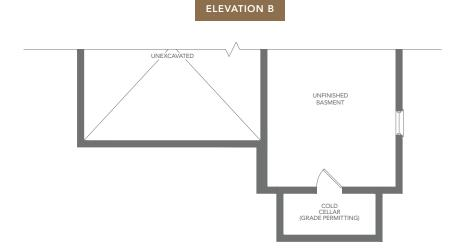


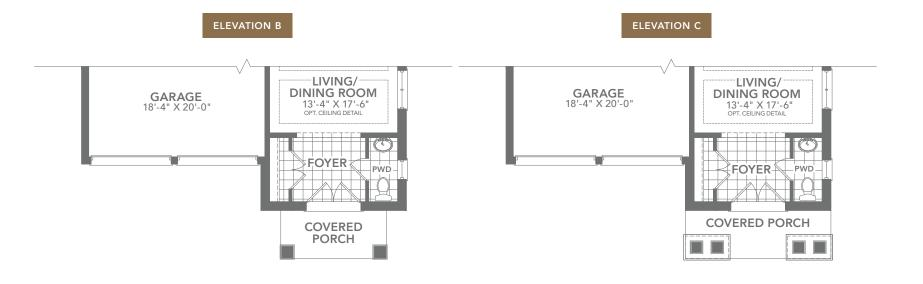


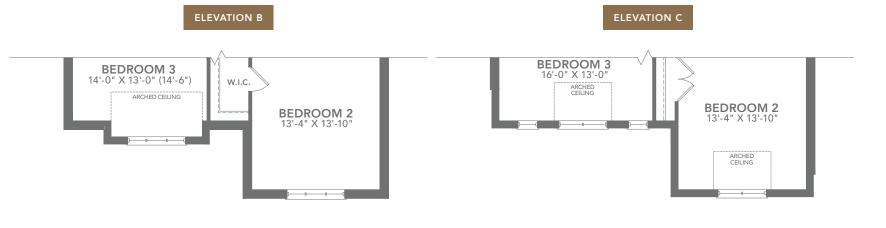

















The Eaton Collection

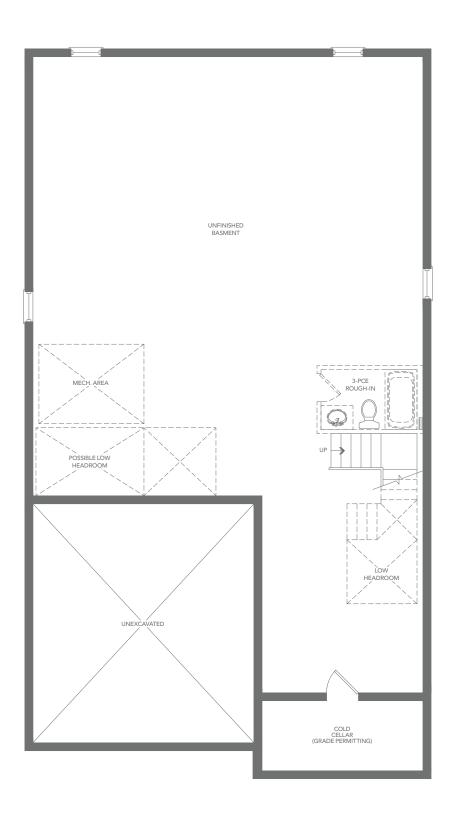
Eaton 5

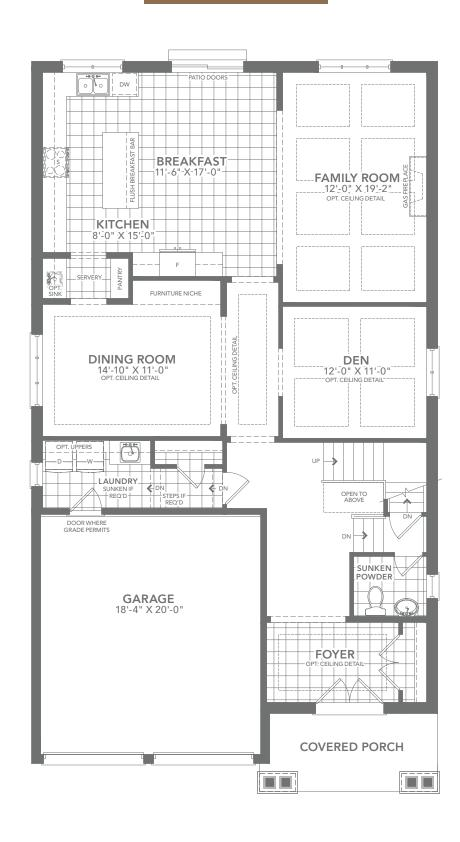
A 3,324 SQ.FT. B 3,333 SQ.FT. C 3,333 SQ.FT.
Includes 12 SQ.FT. Open Area
4 Bedroom

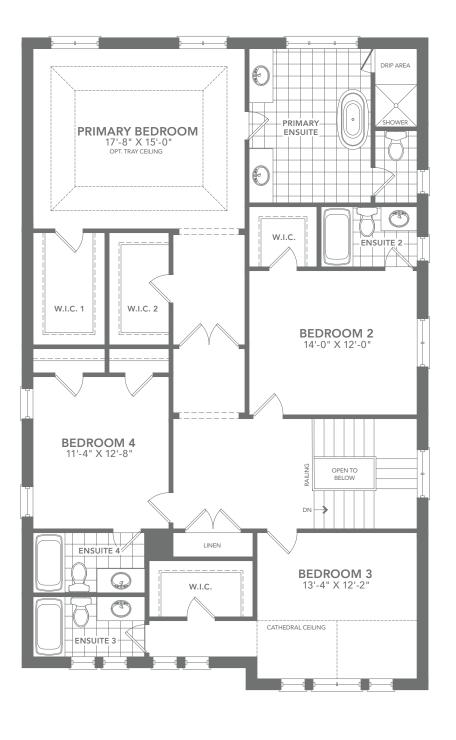


Includes 12 SQ.FT. Open Area

4 BEDROOM







ELEVATION B ELEVATION C

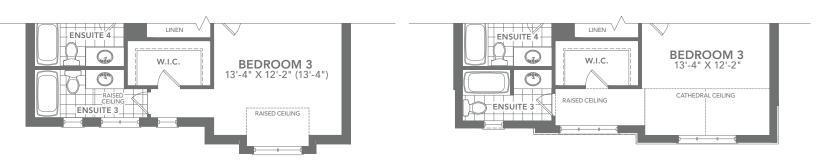
GARAGE
18'-4" X 20'-0"


GOVERED PORCH

COVERED PORCH

ELEVATION C

ELEVATION B







The Eaton Collection

Eaton 6

A 3,496 SQ.FT. B 3,509 SQ.FT. C 3,506 SQ.FT.
Includes 104 SQ.FT. Open Area
4 Bedroom



ELEVATION A I SECOND FLOOR

PRIMARY BEDROOM

PRIMARY BEDROOM

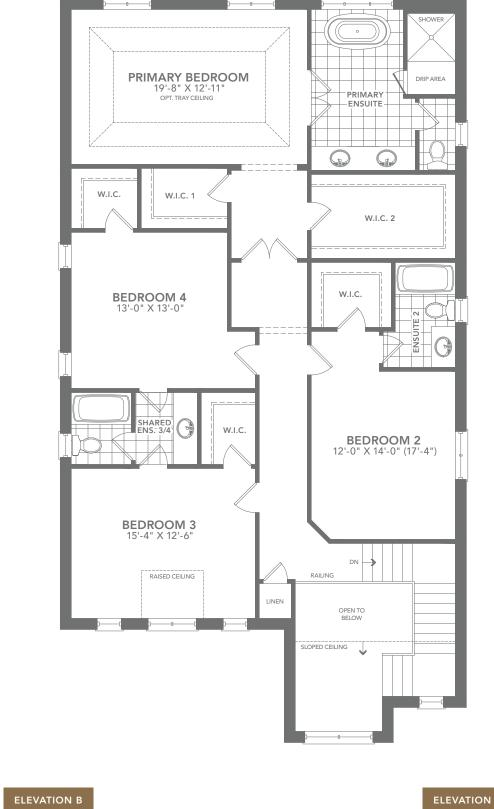
PRIMARY BEDROOM

10-91 X 15-90

PRIMARY BEDROOM

10-







ELEVATION B

ELEVATION C

RAILING

RAILING

RAILING

RAILING

ARCHED CEILING

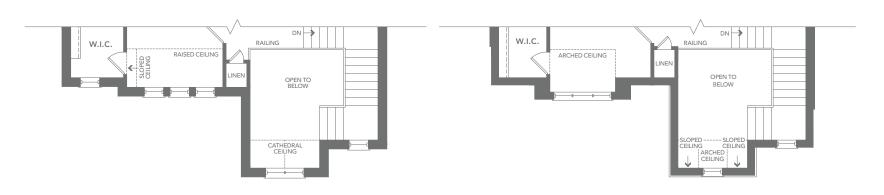
LINEN

OPEN TO BELOW

SLOPED


CATHEDRAL

CEILING



COVERED PORCH

COVERED PORCH





The Eaton Collection

Eaton 7

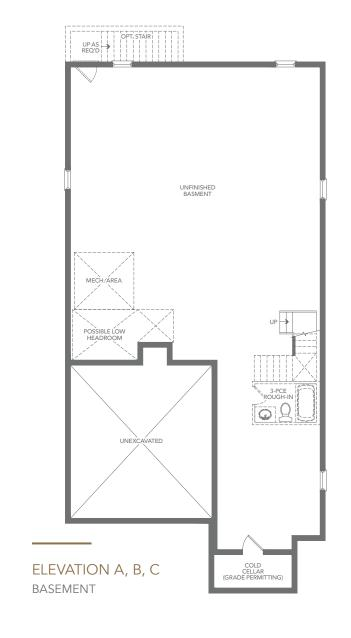
A 3,740 SQ.FT. B 3,745 SQ.FT. C 3,745 SQ.FT.
Includes 12 SQ.FT. Open Area
4 Bedroom



ELEVATION A | SECOND FLOOR

A 3,740 SQ.FT. **B** 3,745 SQ.FT. **C** 3,745 SQ.FT. Includes 12 SQ.FT. Open Area

4 BEDROOM



GARAGE

18'-4" X 20'-0"







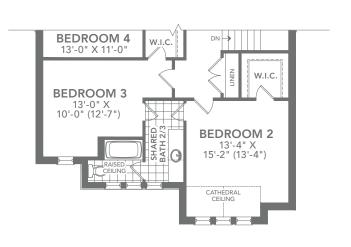
BEDROOM 3
12'-6" X 16'-10"

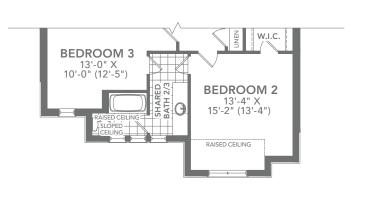
BEDROOM 2
13'-4" X
13'-8" (11'-10")






ELEVATION B ELEVATION C





COVERED PORCH






The Eaton Collection

Eaton 8

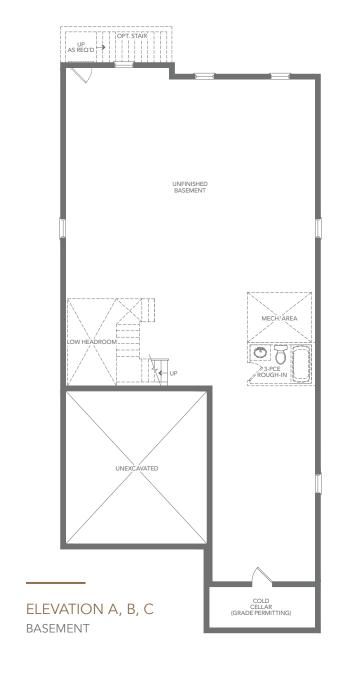
A 3,960 SQ.FT. B 3,973 SQ.FT. C 3,959 SQ.FT.
Includes 20 SQ.FT. Open Area
4 Bedroom



ELEVATION A | SECOND FLOOR

A 3,960 SQ.FT. **B** 3,973 SQ.FT. **C** 3,959 SQ.FT. Includes 20 SQ.FT. Open Area

4 BEDROOM



ELEVATION B

GARAGE

18'-4" X 20'-0"

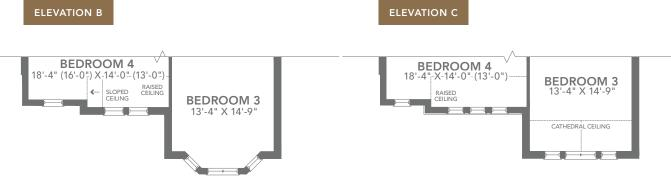


18'-4" X 20'-0"

FOYER

COVERED PORCH_

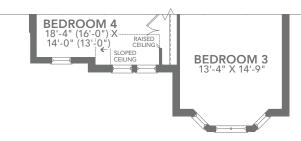


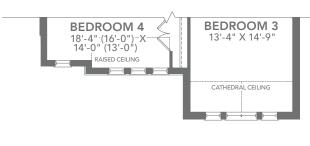




ELEVATION B

ELEVATION C





FOYER

COVERED PORCH_